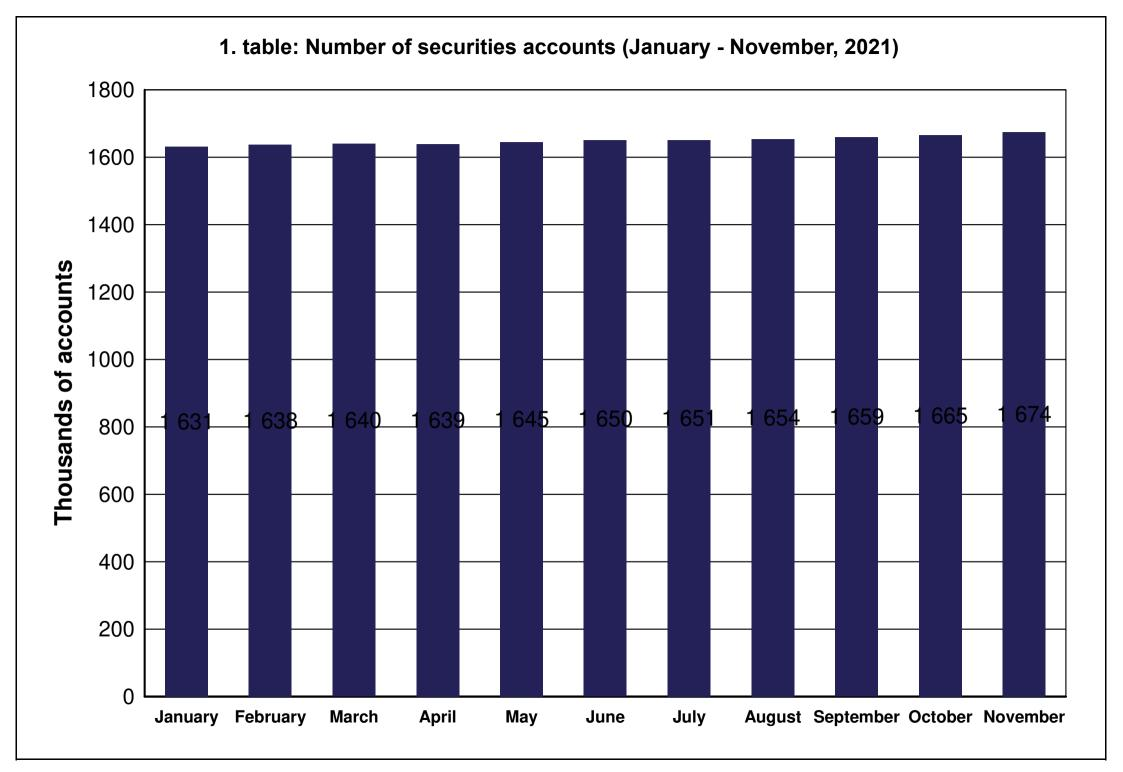
TABLE 1. table Number of securities accounts 2. table Number of section members' clients (January - November) 3. table Breakdown of the securities accounts (January - November) 4. table Transactions executed on the spot market via Internet in proportion of households' turnover (January - November) 5. table Transactions executed on the derivatives market via Internet in proportion of households' turnover (January - November) 6. table Transactions executed on the spot market via Internet (DMA and SA) in proportion of institutional investors' turnover (January - November) 7. table Transactions executed on the derivatives market via Internet (DMA and SA) in proportion of institutional investors' turnover (January - November) 8. table Shares monthly turnover breakdown by investor categories (January - November) 9. table Derivatives monthly turnover breakdown by investor categories (January - November) 10. table Spot market turnover breakdown by investor categories (January - November) 11. table Spot market turnover breakdown by investor categories (January - November) 12. table Shares turnover breakdown by investor categories (January - November) 13. table Shares turnover breakdown by investor categories (January - November) 13. table Shares turnover breakdown by investor categories (January - November)
 2. table Number of section members' clients (January - November) 3. table Breakdown of the securities accounts (January - November) 4. table Transactions executed on the spot market via Internet in proportion of households' turnover (January - November) 5. table Transactions executed on the derivatives market via Internet in proportion of households' turnover (January - November) 6. table Transactions executed on the spot market via Internet (DMA and SA) in proportion of institutional investors' turnover (January - November) 7. table Transactions executed on the derivatives market via Internet (DMA and SA) in proportion of institutional investors' turnover (January - November) 8. table Shares monthly turnover breakdown by investor categories (January - November) 9. table Derivatives monthly turnover breakdown by investor categories (January - November) 10. table Spot market turnover breakdown by investor categories (January - November) 11. table Spot market turnover breakdown by investor categories (January - November) 12. table Shares turnover breakdown by investor categories (January - November) 13. table Shares turnover breakdown by investor categories (January - November) 14. table Bonds' turnover breakdown by investor categories (November)
 3. table Breakdown of the securities accounts (January - November) 4. table Transactions executed on the spot market via Internet in proportion of households' turnover (January - November) 5. table Transactions executed on the derivatives market via Internet in proportion of households' turnover (January - November) 6. table Transactions executed on the spot market via Internet (DMA and SA) in proportion of institutional investors' turnover (January - November) 7. table Transactions executed on the derivatives market via Internet (DMA and SA) in proportion of institutional investors' turnover (January - November) 8. table Shares monthly turnover breakdown by investor categories (January - November) 10. table Spot market turnover breakdown by investor categories (January - November) Spot market turnover breakdown by investor categories (January - November) Shares turnover breakdown by investor categories (January - November) Shares turnover breakdown by investor categories (January - November) Shares turnover breakdown by investor categories (January - November) Shares turnover breakdown by investor categories (January - November) Shares turnover breakdown by investor categories (January - November) Shares turnover breakdown by investor categories (January - November) Shares turnover breakdown by investor categories (January - November) Shares turnover breakdown by investor categories (January - November) Shares turnover breakdown by investor categories (January - November) Shares turnover breakdown by investor categories (January - November) Shares turnover breakdown by investor categories (January - November) Shares turnover breakdown by investor categories (January - November)
 4. table Transactions executed on the spot market via Internet in proportion of households' turnover (January - November) 5. table Transactions executed on the derivatives market via Internet in proportion of households' turnover (January - November) 6. table Transactions executed on the spot market via Internet (DMA and SA) in proportion of institutional investors' turnover (January - November) 7. table Transactions executed on the derivatives market via Internet (DMA and SA) in proportion of institutional investors' turnover (January - November) 8. table Shares monthly turnover breakdown by investor categories (January - November) 9. table Derivatives monthly turnover breakdown by investor categories (January - November) 10. table Spot market turnover breakdown by investor categories (January - November) 11. table Spot market turnover breakdown by investor categories (January - November) 12. table Shares turnover breakdown by investor categories (January - November) 13. table Shares turnover breakdown by investor categories (January - November) 14. table Bonds' turonver breakdown by investor categories (November)
 turnover (January - November) 5. table Transactions executed on the derivatives market via Internet in proportion of households' turnover (January - November) 6. table Transactions executed on the spot market via Internet (DMA and SA) in proportion of institutional investors' turnover (January - November) 7. table Transactions executed on the derivatives market via Internet (DMA and SA) in proportion of institutional investors' turnover (January - November) 8. table Shares monthly turnover breakdown by investor categories (January - November) 9. table Derivatives monthly turnover breakdown by investor categories (January - November) 10. table Spot market turnover breakdown by investor categories (January - November) Shares turnover breakdown by investor categories (January - November) 12. table Shares turnover breakdown by investor categories (January - November) Shares turnover breakdown by investor categories (January - November) Shares turnover breakdown by investor categories (January - November) 13. table Bonds' turonver breakdown by investor categories (January - November) Hatable
 5. table Transactions executed on the derivatives market via Internet in proportion of households' turnover (January - November) 6. table Transactions executed on the spot market via Internet (DMA and SA) in proportion of institutional investors' turnover (January - November) 7. table Transactions executed on the derivatives market via Internet (DMA and SA) in proportion of institutional investors' turnover (January - November) 8. table Shares monthly turnover breakdown by investor categories (January - November) 9. table Derivatives monthly turnover breakdown by investor categories (January - November) 10. table Spot market turnover breakdown by investor categories (January - November) 12. table Shares turnover breakdown by investor categories (January - November) 13. table Shares turnover breakdown by investor categories (January - November) 14. table Bonds' turonver breakdown by investor categories (November)
 households' turnover (January - November) Transactions executed on the spot market via Internet (DMA and SA) in proportion of institutional investors' turnover (January - November) table Transactions executed on the derivatives market via Internet (DMA and SA) in proportion of institutional investors' turnover (January - November) table Shares monthly turnover breakdown by investor categories (January - November) table Spot market turnover breakdown by investor categories (January - November) Spot market turnover breakdown by investor categories (January - November) table Spot market turnover breakdown by investor categories (January - November) table Shares turnover breakdown by investor categories (January - November) table Shares turnover breakdown by investor categories (January - November) table Shares turnover breakdown by investor categories (January - November) table <
 6. table Transactions executed on the spot market via Internet (DMA and SA) in proportion of institutional investors' turnover (January - November) 7. table Transactions executed on the derivatives market via Internet (DMA and SA) in proportion of institutional investors' turnover (January - November) 8. table Shares monthly turnover breakdown by investor categories (January - November) 9. table Derivatives monthly turnover breakdown by investor categories (January - November) 10. table Spot market turnover breakdown by investor categories (November) 11. table Spot market turnover breakdown by investor categories (January - November) 12. table Shares turnover breakdown by investor categories (November) 13. table Shares turnover breakdown by investor categories (January - November) 14. table Bonds' turonver breakdown by investor categories (November)
 7. table Transactions executed on the derivatives market via Internet (DMA and SA) in proportion of institutional investors' turnover (January - November) 8. table Shares monthly turnover breakdown by investor categories (January - November) 9. table Derivatives monthly turnover breakdown by investor categories (January - November) 10. table Spot market turnover breakdown by investor categories (November) 11. table Spot market turnover breakdown by investor categories (January - November) 12. table Shares turnover breakdown by investor categories (November) 13. table Bonds' turonver breakdown by investor categories (November)
 proportion of institutional investors' turnover (January - November) 8. table 9. table 10. table 11. table 12. table 13. table 14. table 15. table 16. table 17. table 18. table 19. table 19. table 10. table 10. table 10. table 11. table 12. table 13. table 14. table 15. table 16. table 17. table 18. table 19. table 10. table 10. table 10. table 10. table 11. table 12. table 13. table 14. table 14. table 15. table 15. table 16. table 17. table 18. table 19. table 19.
 9. table Derivatives monthly turnover breakdown by investor categories (January - November) 10. table Spot market turnover breakdown by investor categories (November) 11. table Spot market turnover breakdown by investor categories (January - November) 12. table Shares turnover breakdown by investor categories (November) 13. table Shares turnover breakdown by investor categories (January - November) 14. table Bonds' turonver breakdown by investor categories (November)
 10. table Spot market turnover breakdown by investor categories (November) 11. table Spot market turnover breakdown by investor categories (January - November) 12. table Shares turnover breakdown by investor categories (November) 13. table Shares turnover breakdown by investor categories (January - November) 14. table Bonds' turonver breakdown by investor categories (November)
 11. table Spot market turnover breakdown by investor categories (January - November) 12. table Shares turnover breakdown by investor categories (November) 13. table Shares turnover breakdown by investor categories (January - November) 14. table Bonds' turonver breakdown by investor categories (November)
 12. table Shares turnover breakdown by investor categories (November) 13. table Shares turnover breakdown by investor categories (January - November) 14. table Bonds' turonver breakdown by investor categories (November)
 13. table Shares turnover breakdown by investor categories (January - November) 14. table Bonds' turonver breakdown by investor categories (November)
14. table Bonds' turonver breakdown by investor categories (November)
, , , , , , , , , ,
15. table Bonds' turonver breakdown by investor categories (January - November)
16. table Certificate's turnover breakdown by investor categories (November)
17. table Certificate's turnover breakdown by investor categories (January - November)
18. table BETa Market turnover breakdown by investor categories (November)
19. table BETa Market turnover breakdown by investor categories (January - November)
20. table Derivatives turnover breakdown by investor categories (November)
21. table Derivatives turnover breakdown by investor categories (January - November)
22. table Single equity based futures contract turnover breakdown by investor categories (November)
23. table Single equity based futures contract turnover breakdown by investor categories (January - November)
24. table Currencies futures contract turnover breakdown by investor categories (November)
25. table Currencies futures contract turnover breakdown by investor categories
(January - November)
26. table Indices futures contract turnover breakdown by investor categories (November)
27. table Indices futures contract turnover breakdown by investor categories
(January - November)
28. table Commodities contracts turnover breakdown by investor categories (November)
29. table Commodities contracts turnover breakdown by investor categories
(January - November)

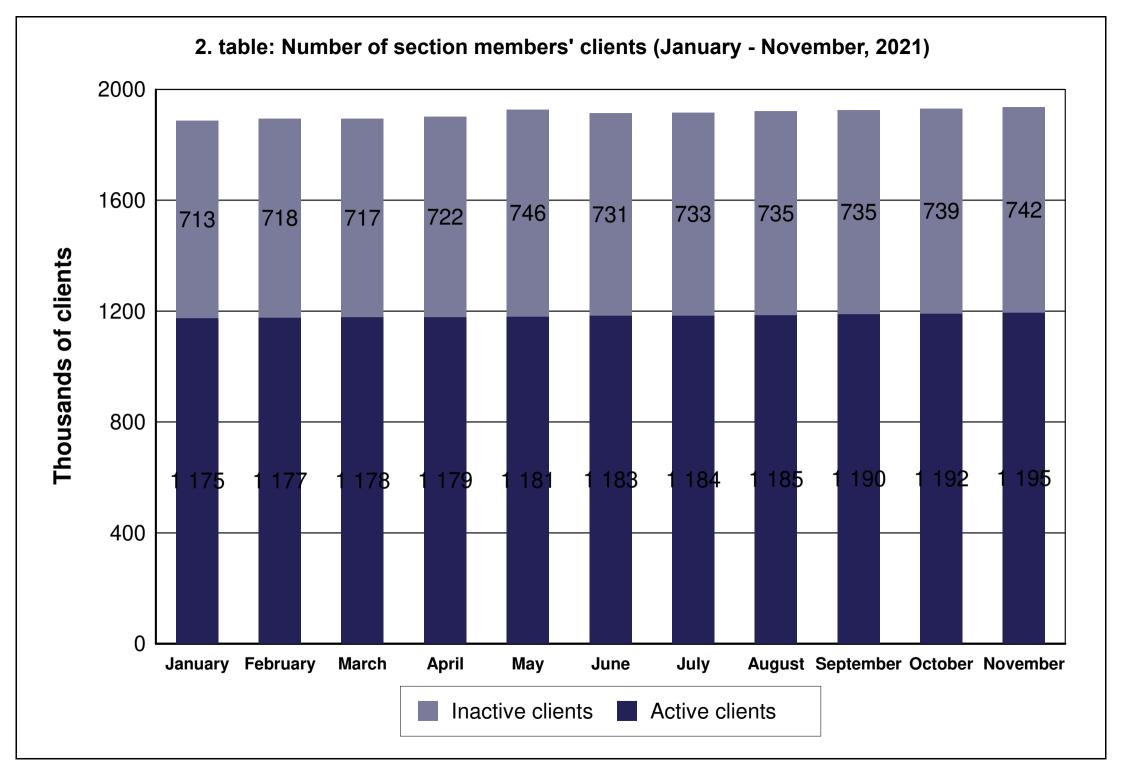


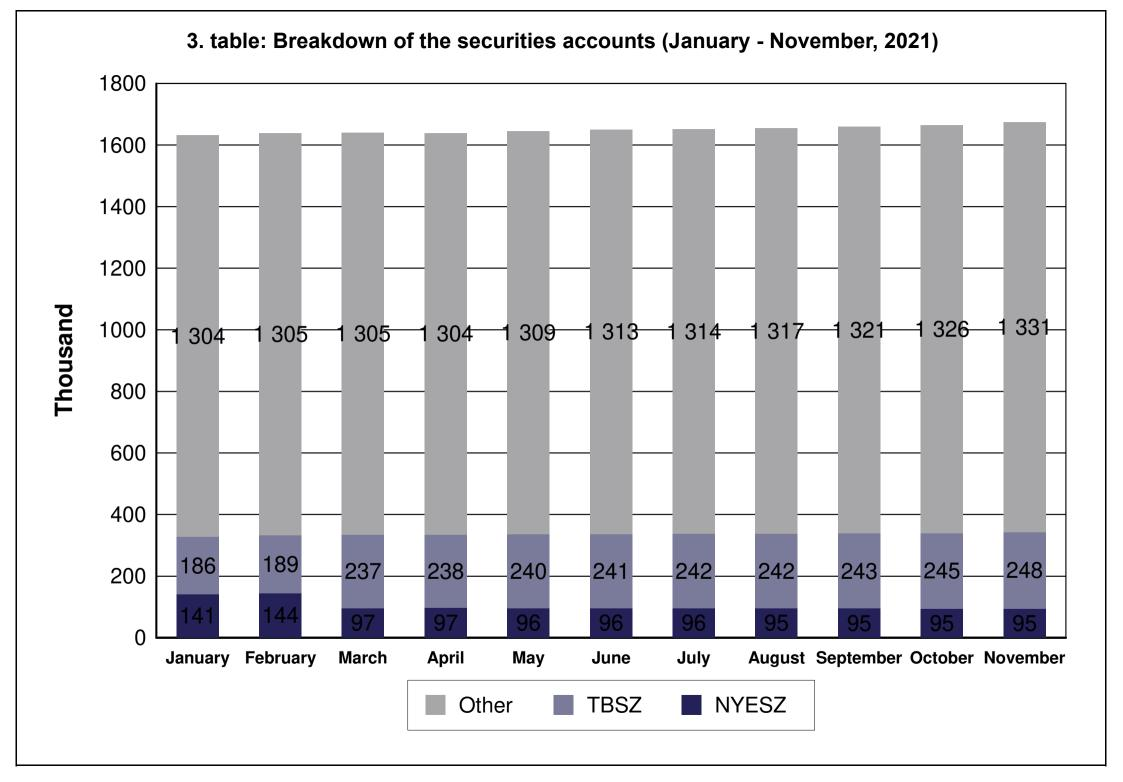
Monthly Statistics

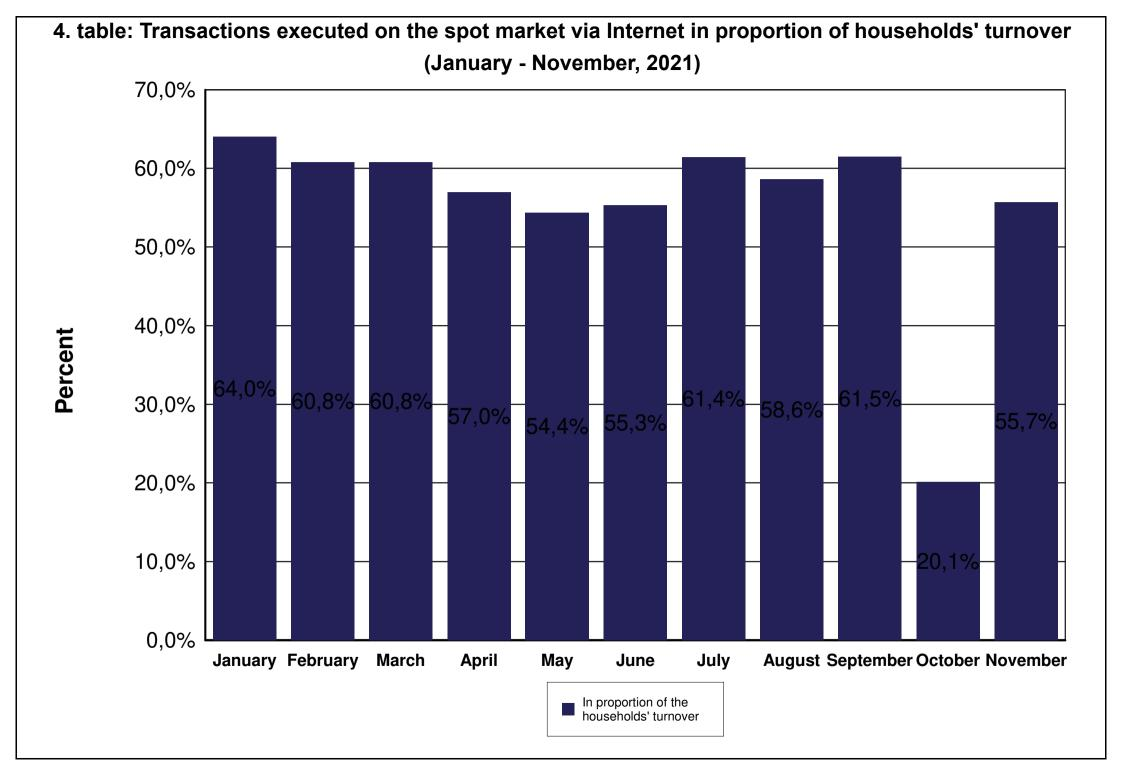
Turnover breakdown by investor categories

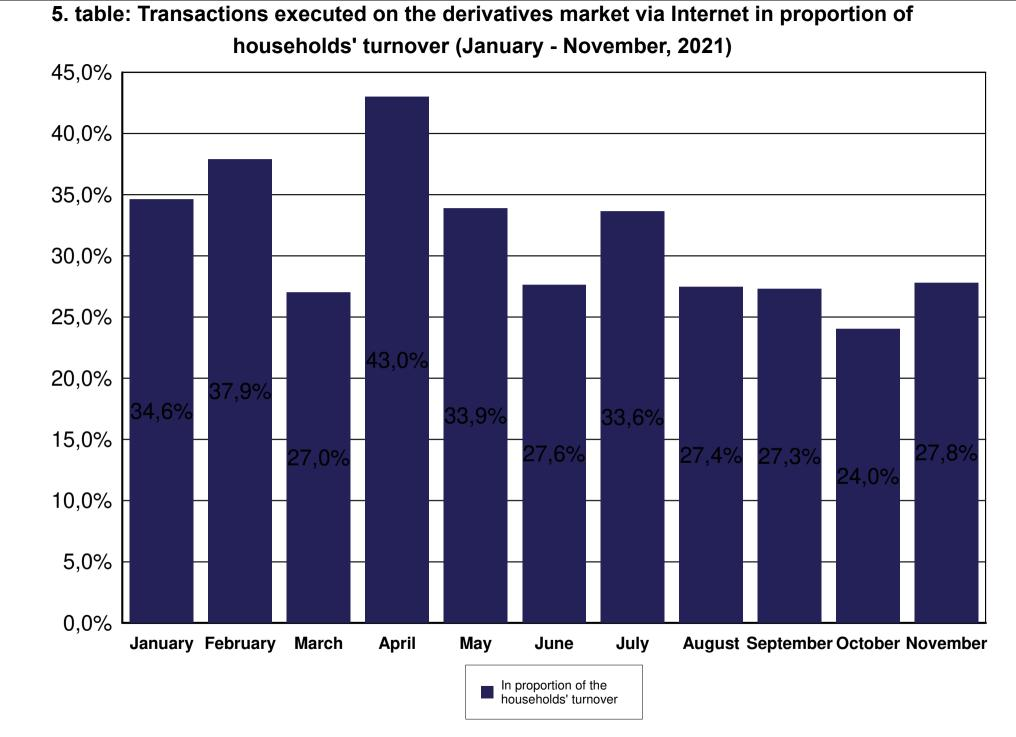
November 2021



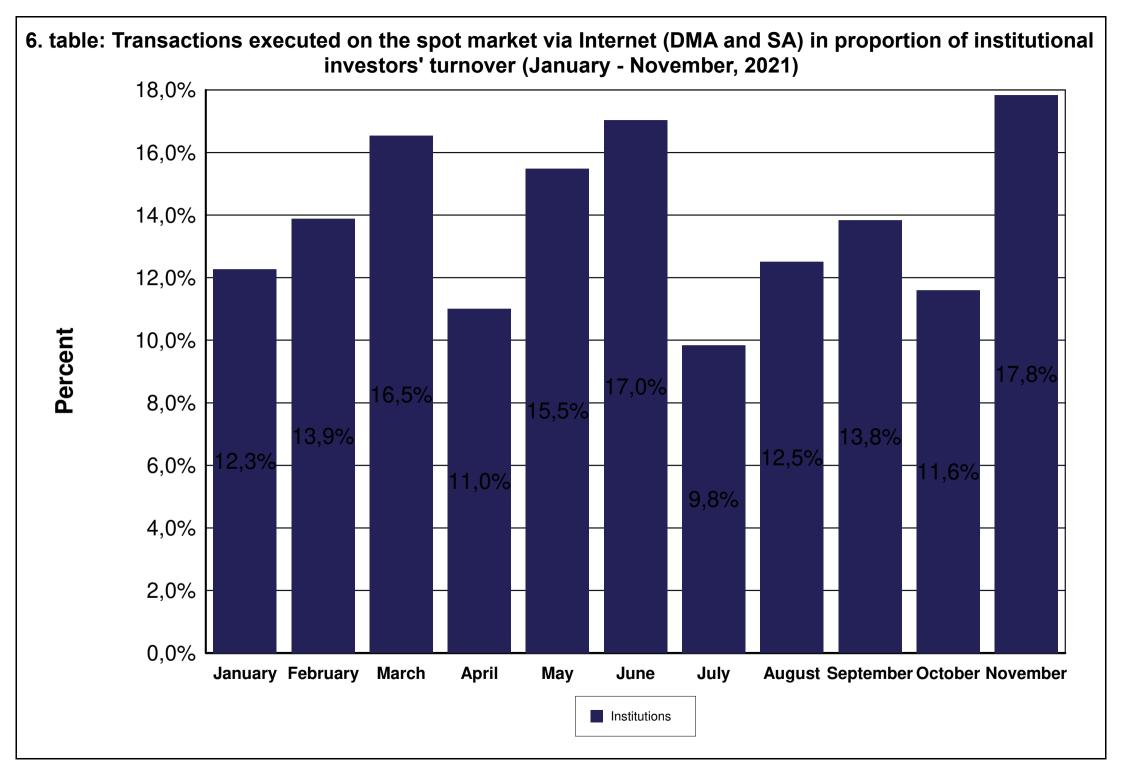


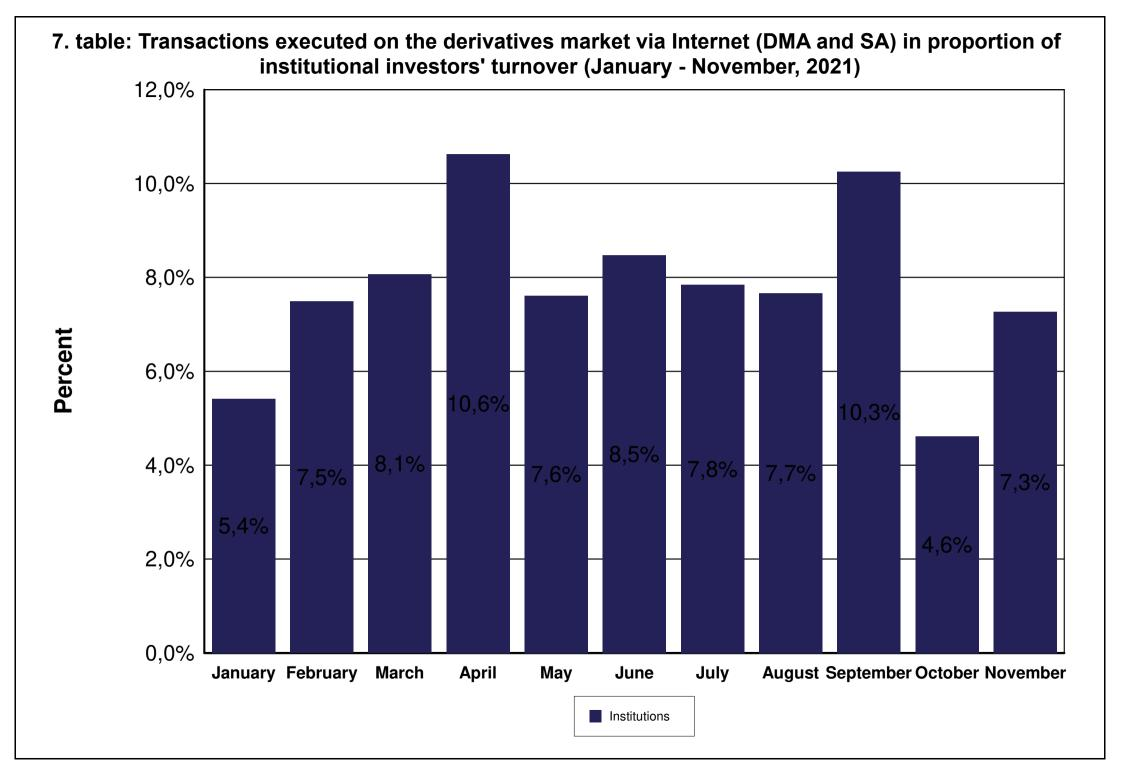


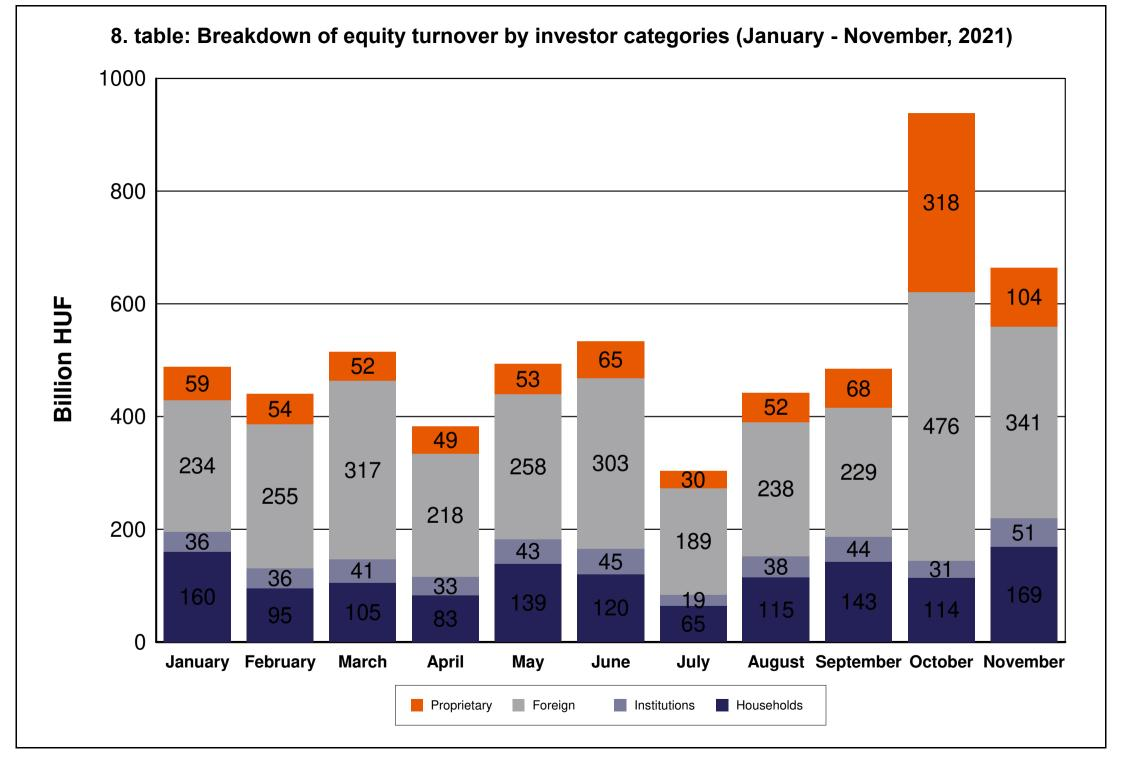


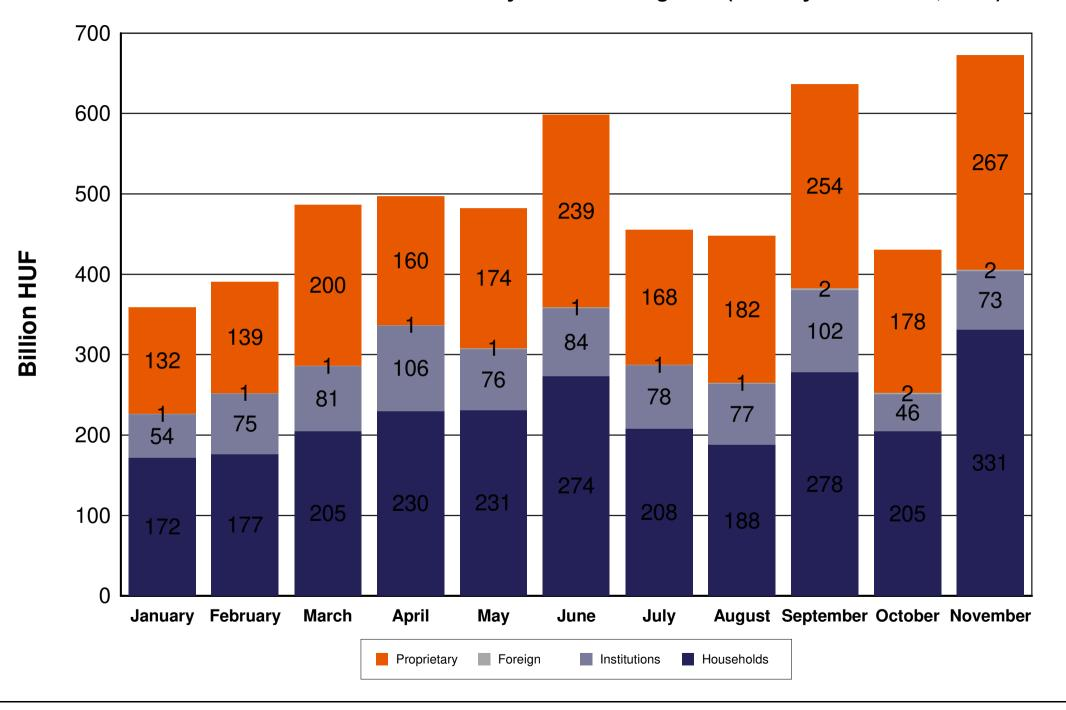


Percent



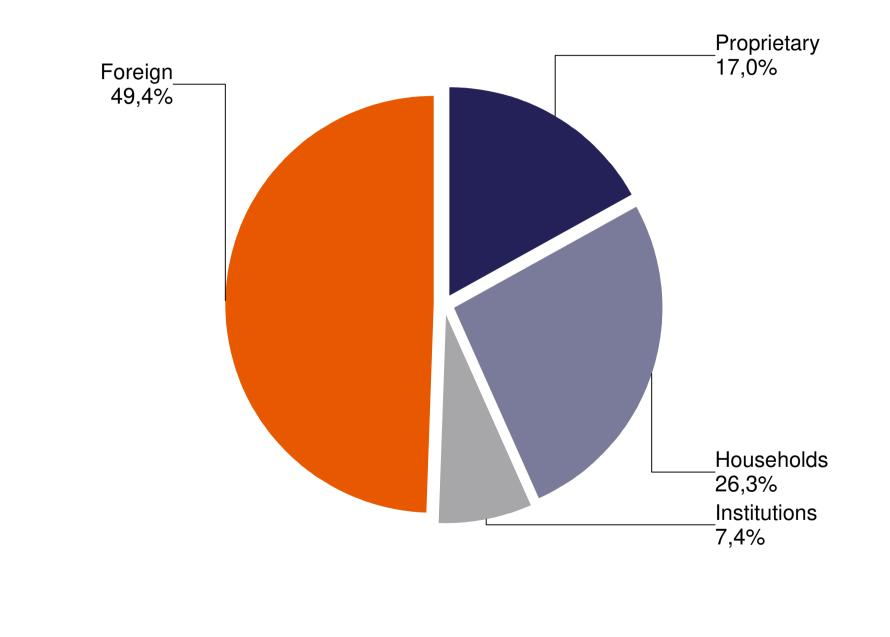


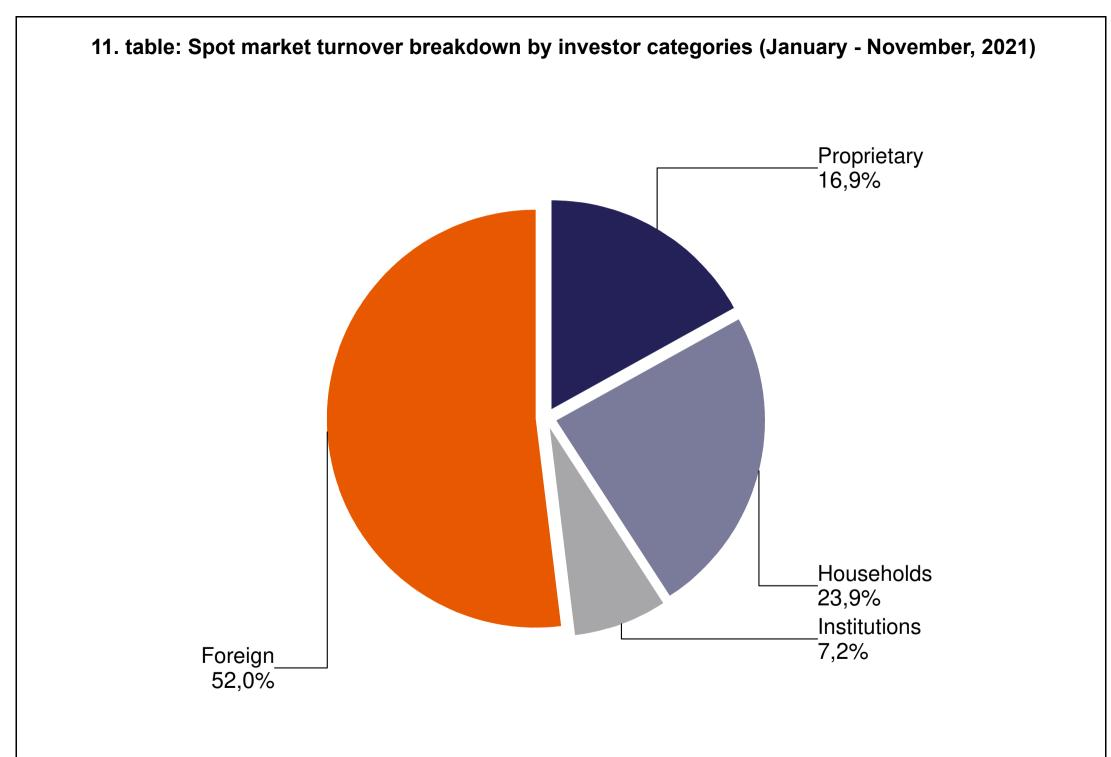


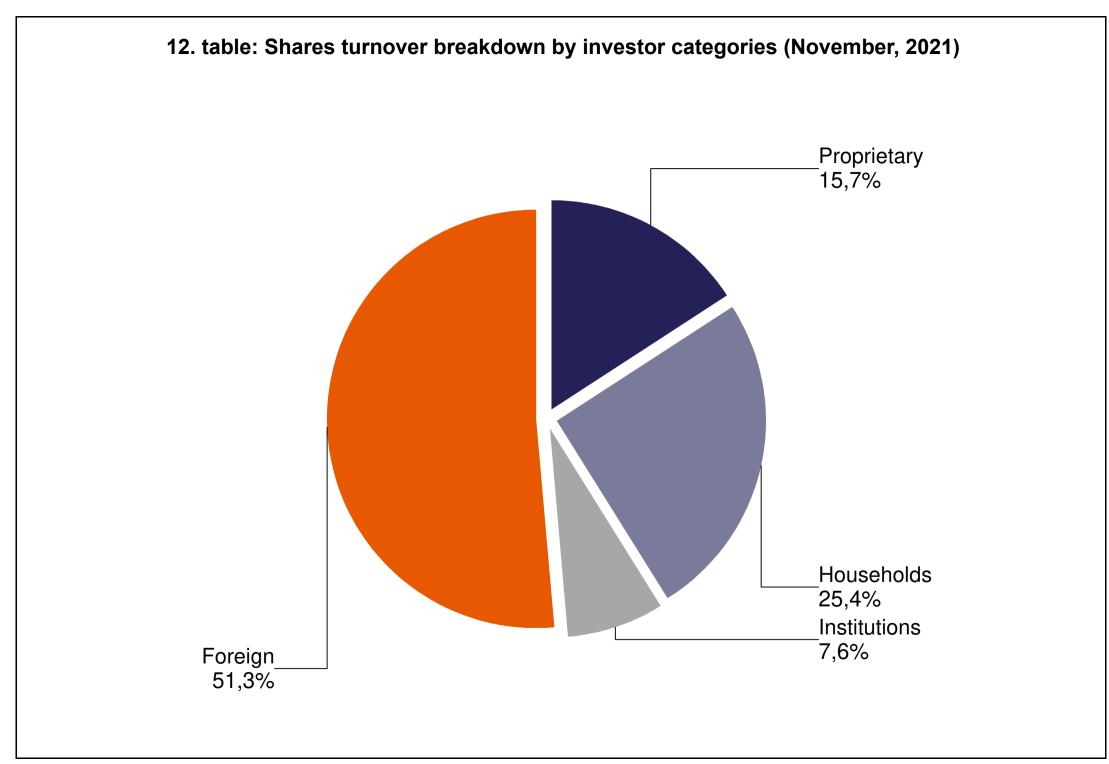


9. table: Breakdown of derivatives turnover by investor categories (January - November, 2021)

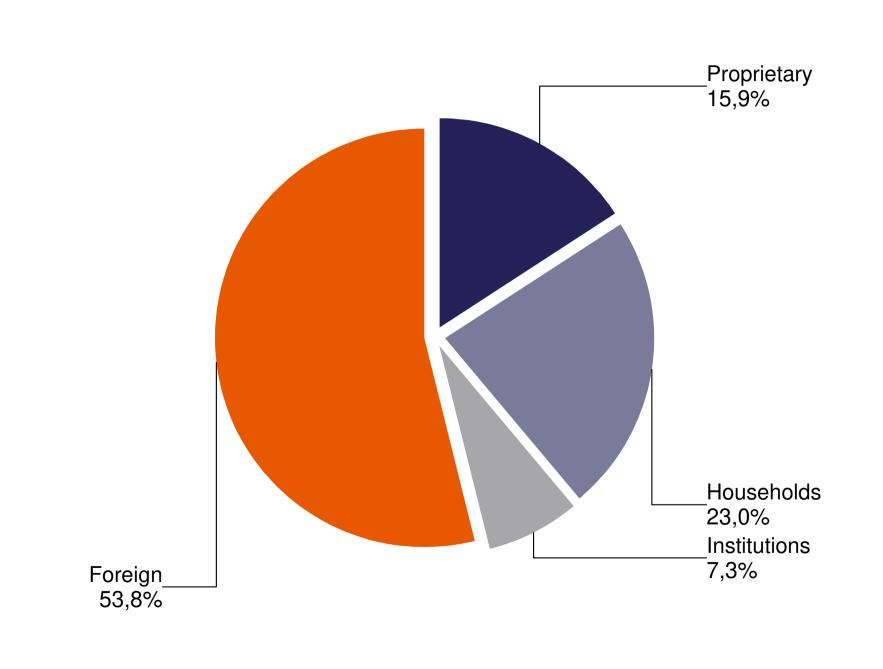


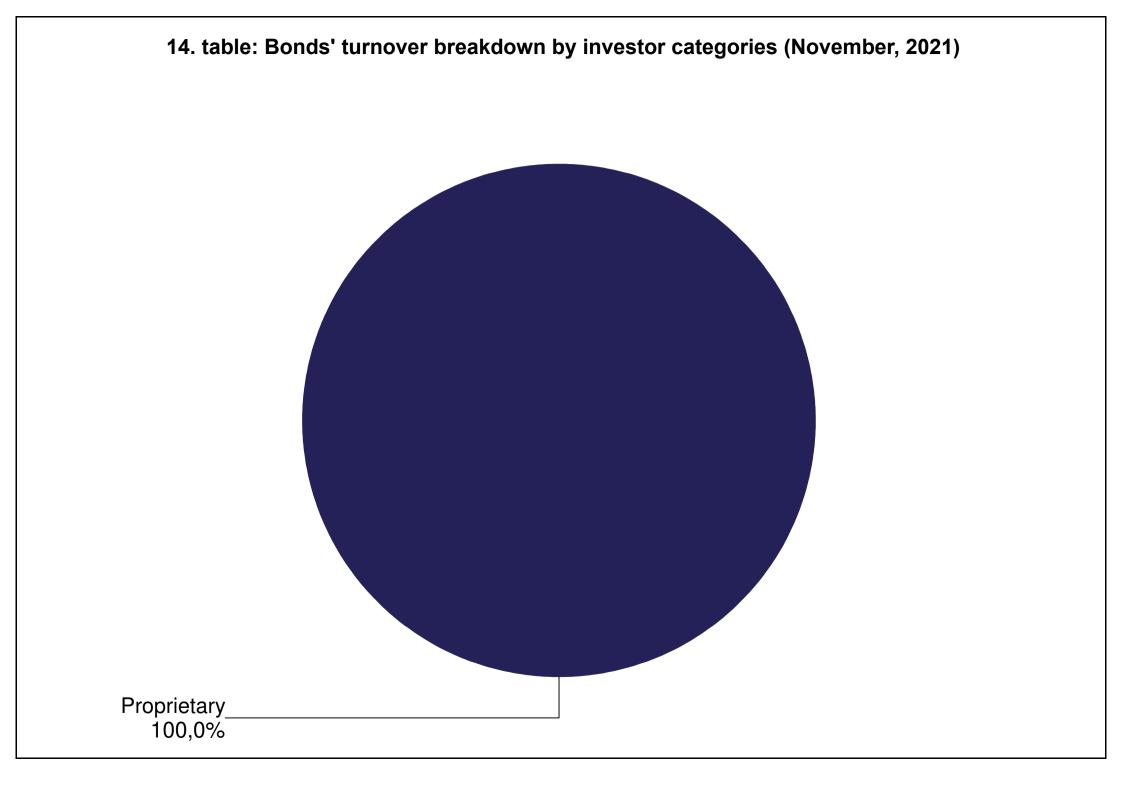




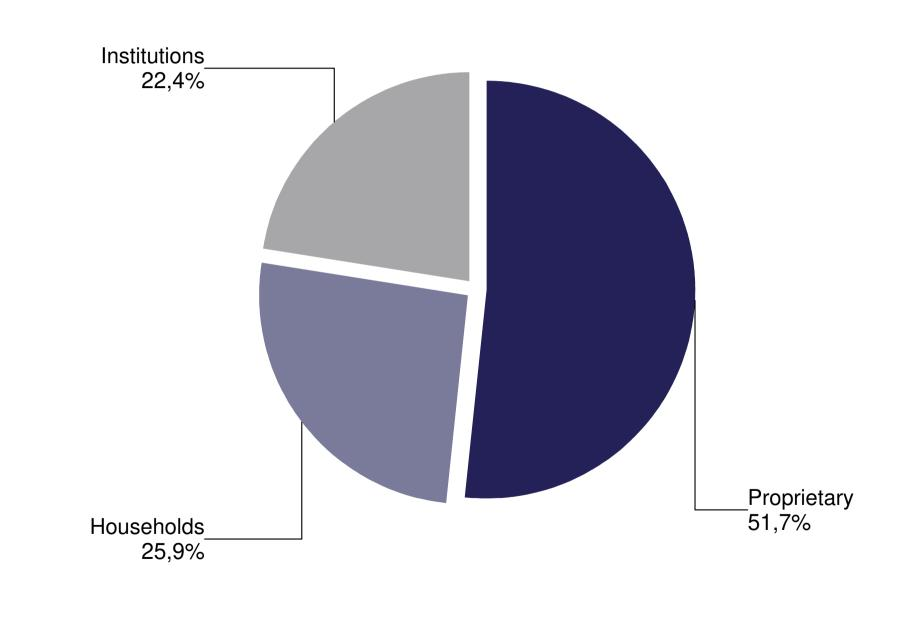


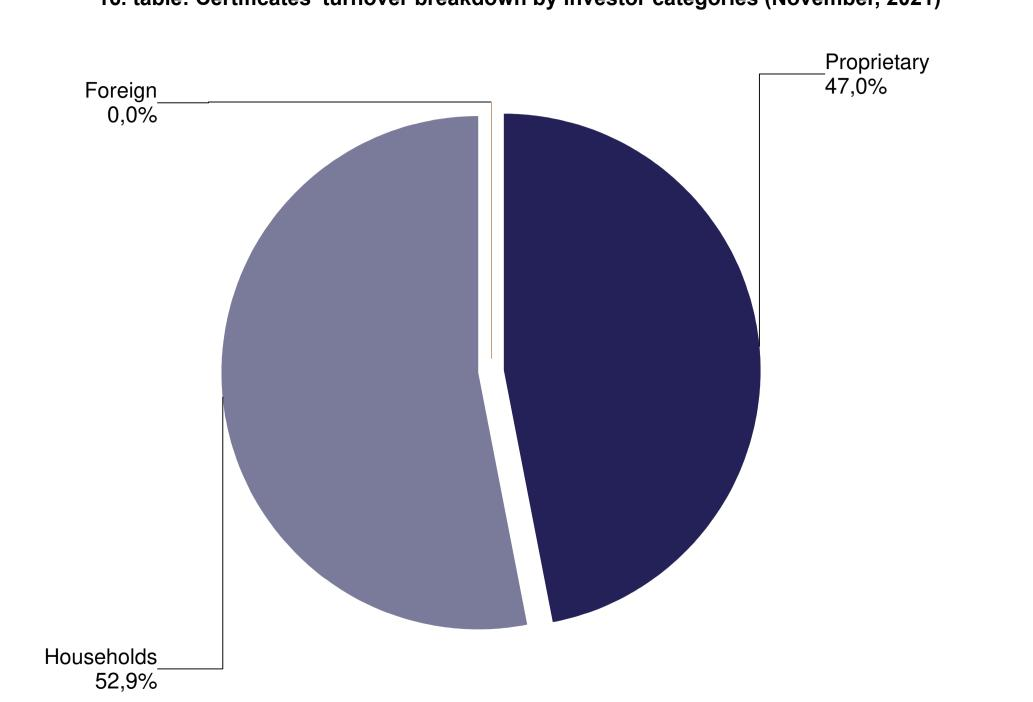
13. table: Shares turnover breakdown by investor categories (January - November, 2021)



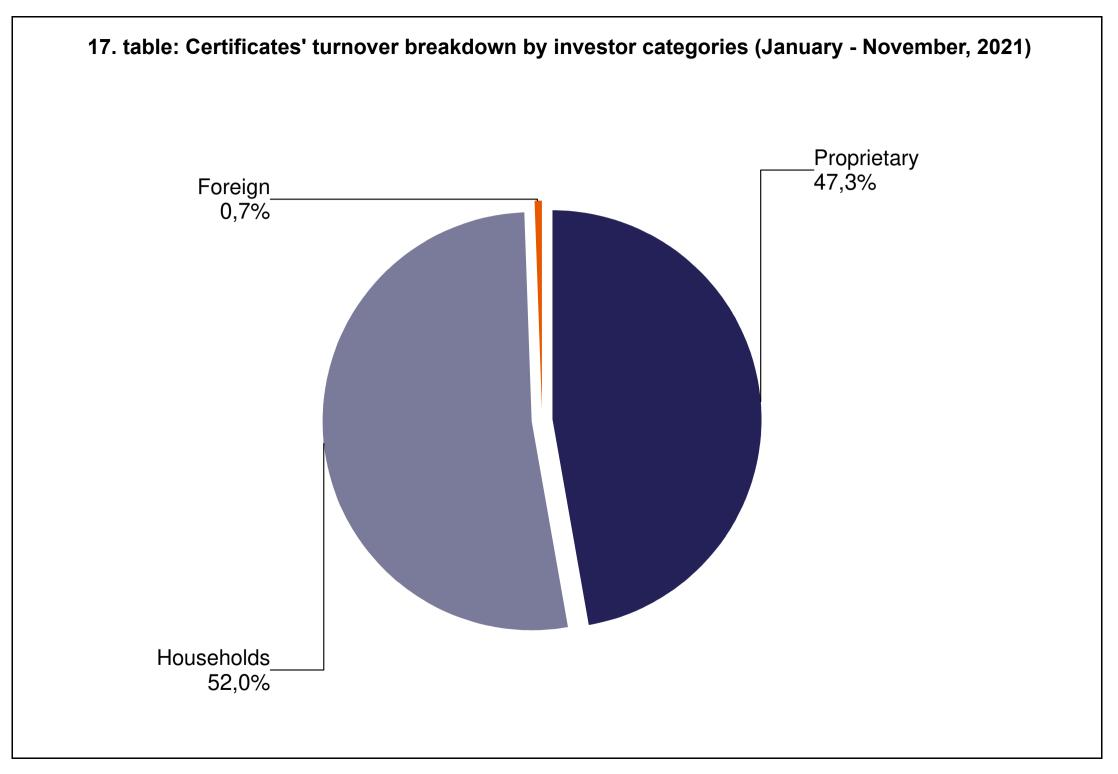


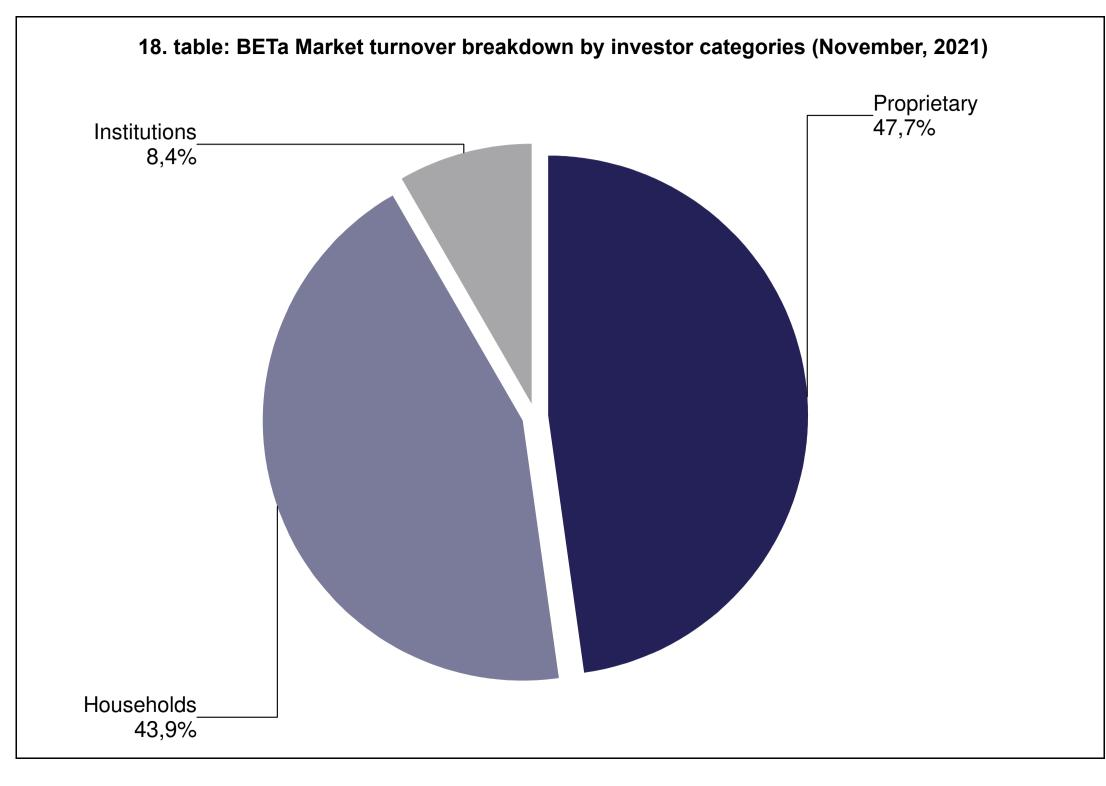


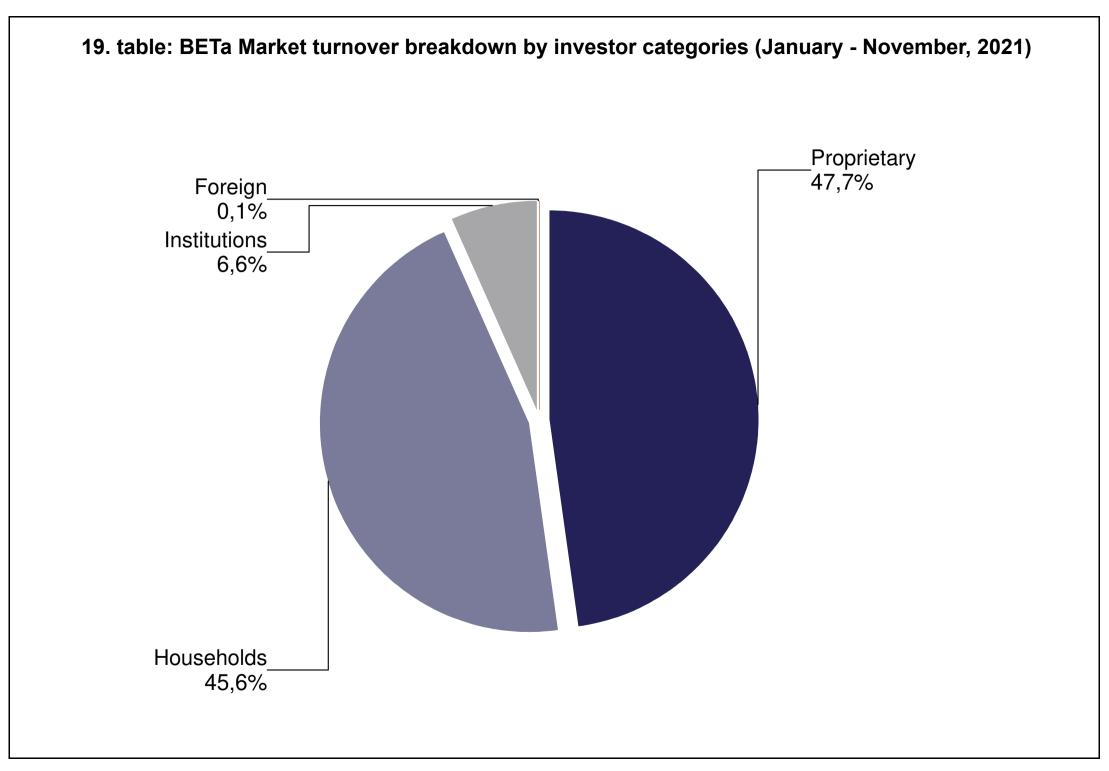


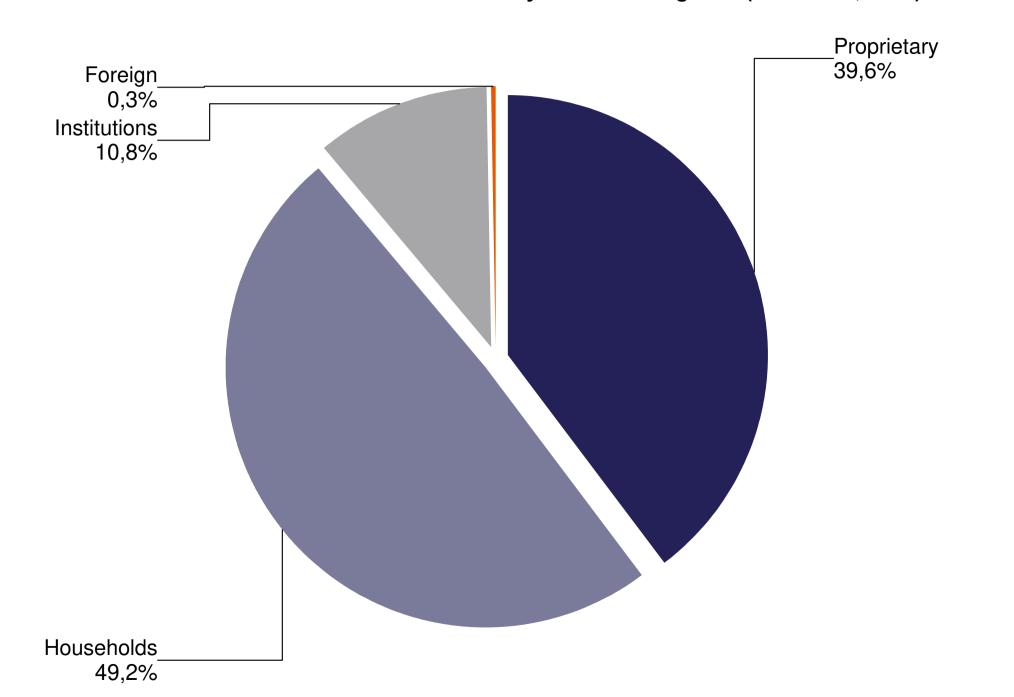


16. table: Certificates' turnover breakdown by investor categories (November, 2021)

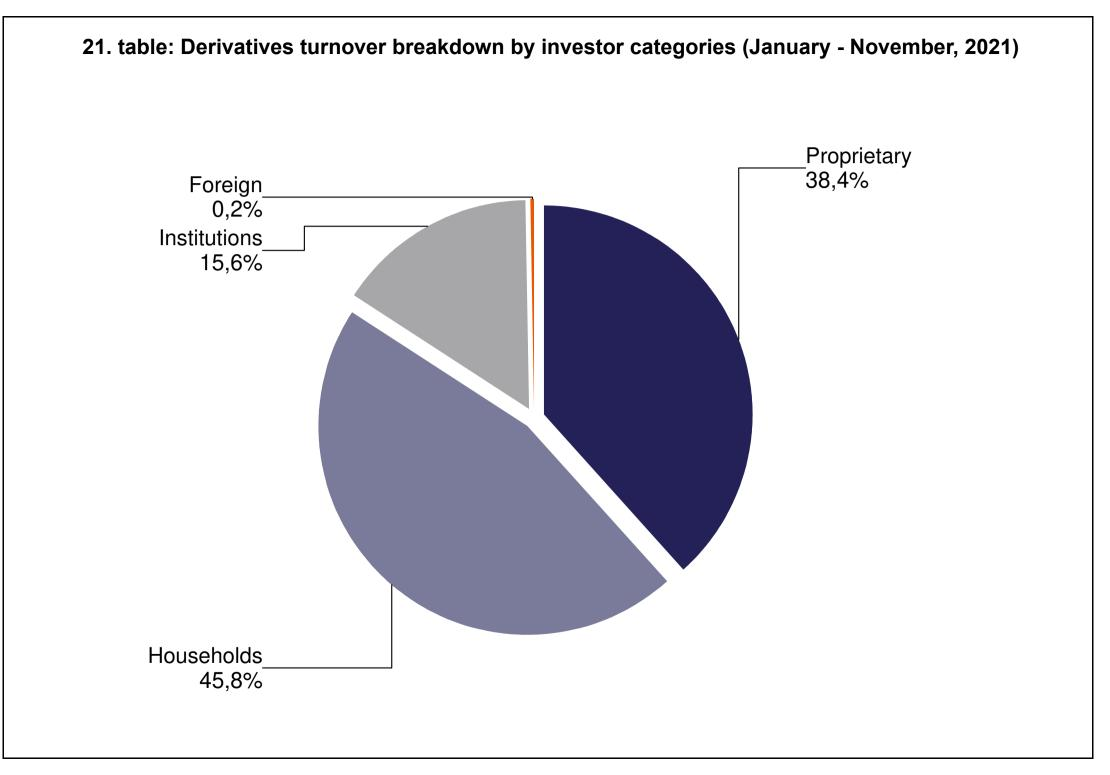


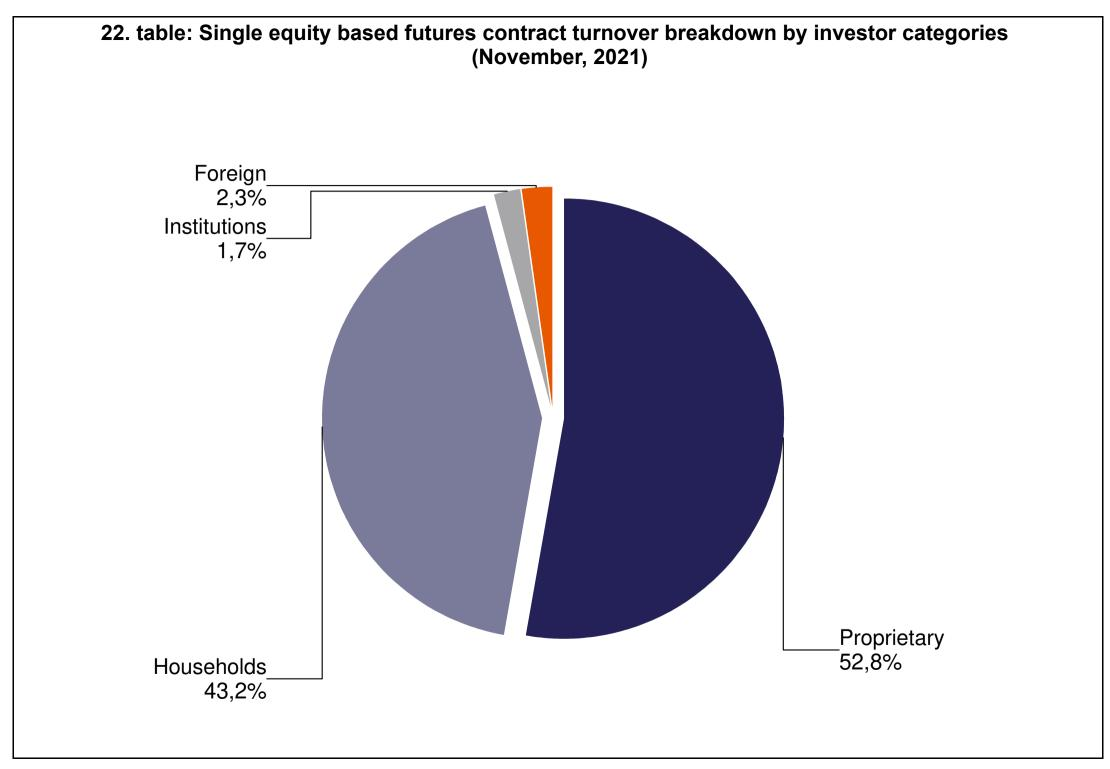


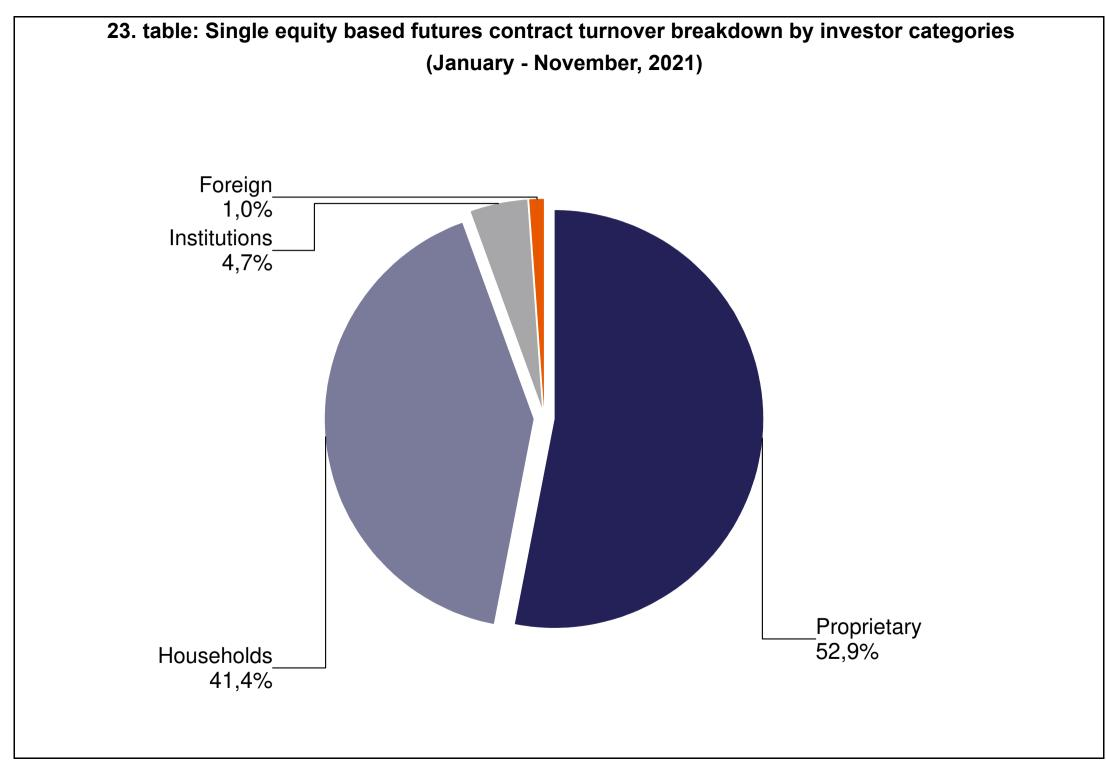


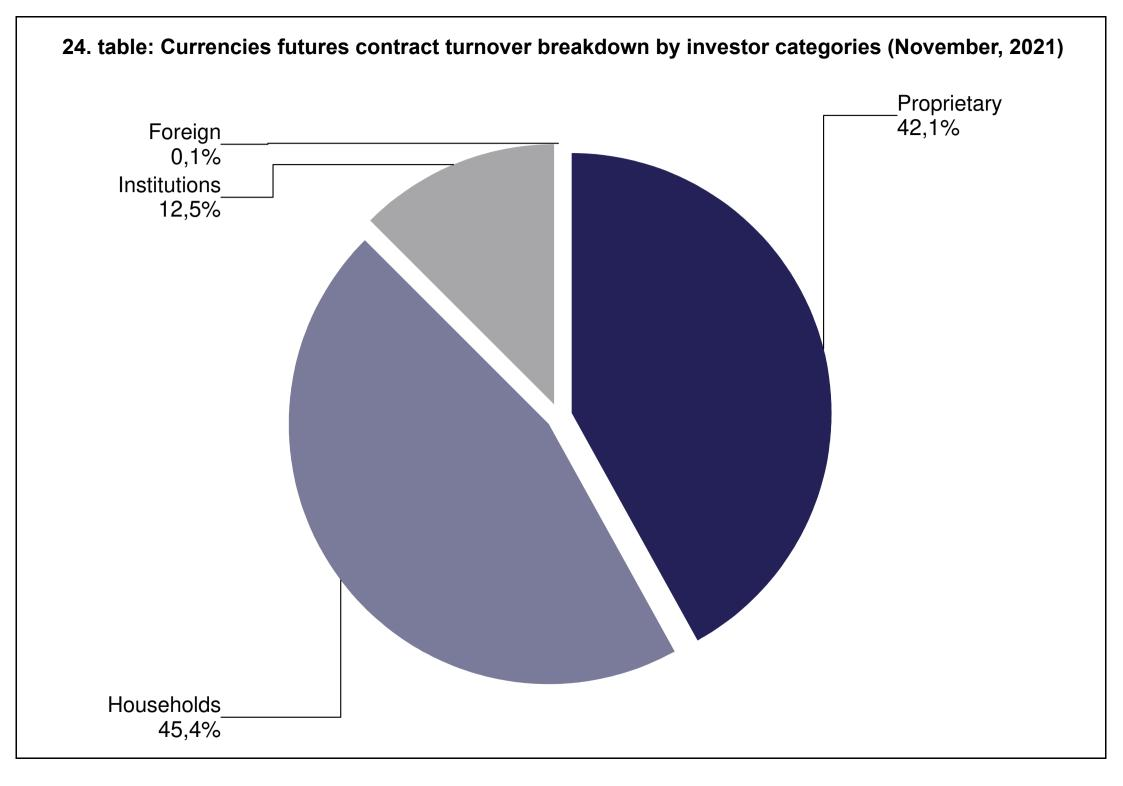


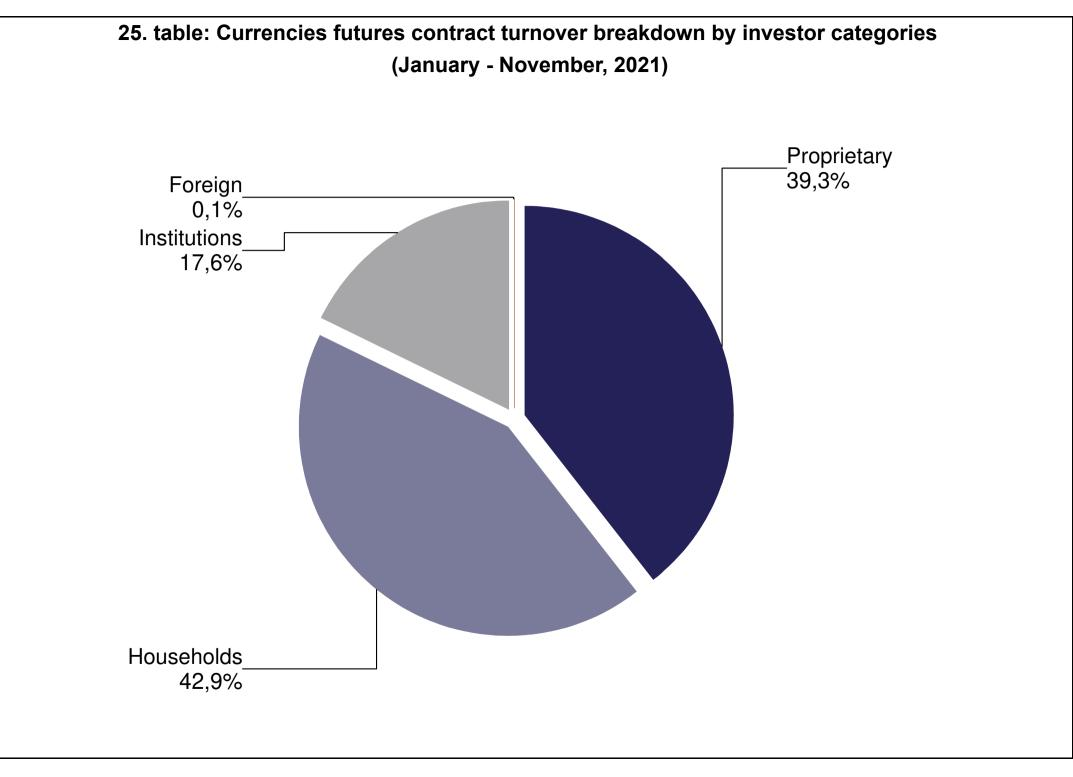
20. table: Derivatives turnover breakdown by investor categories (November, 2021)

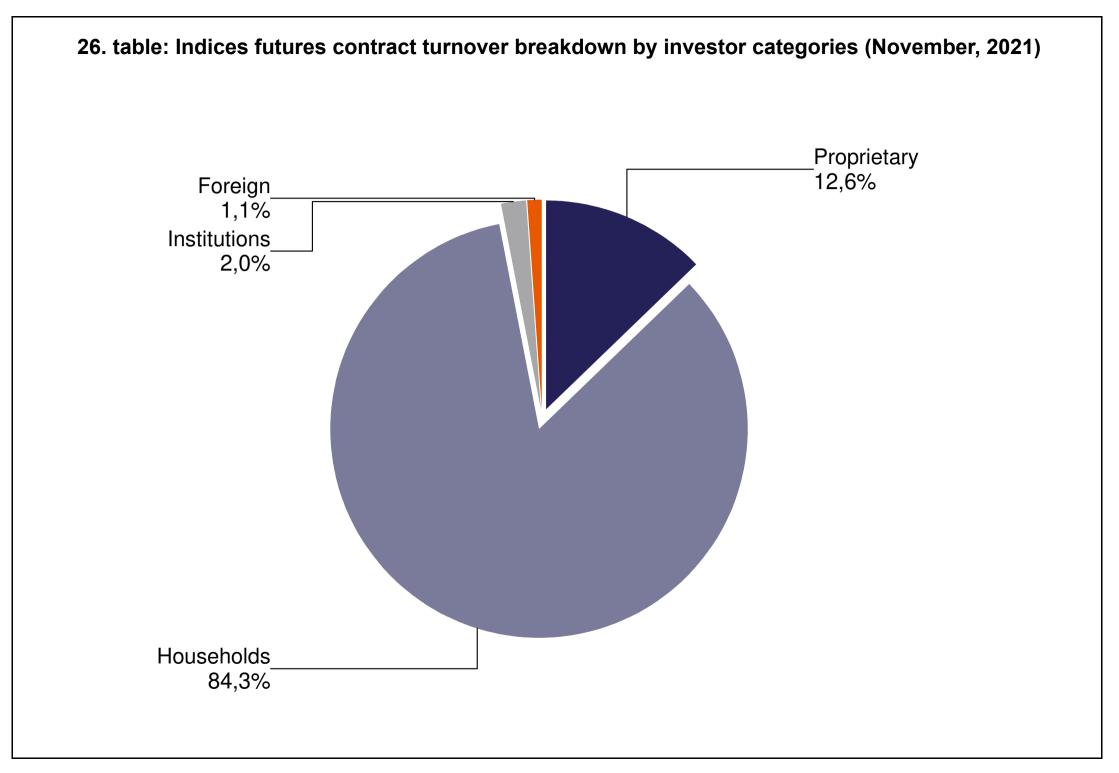


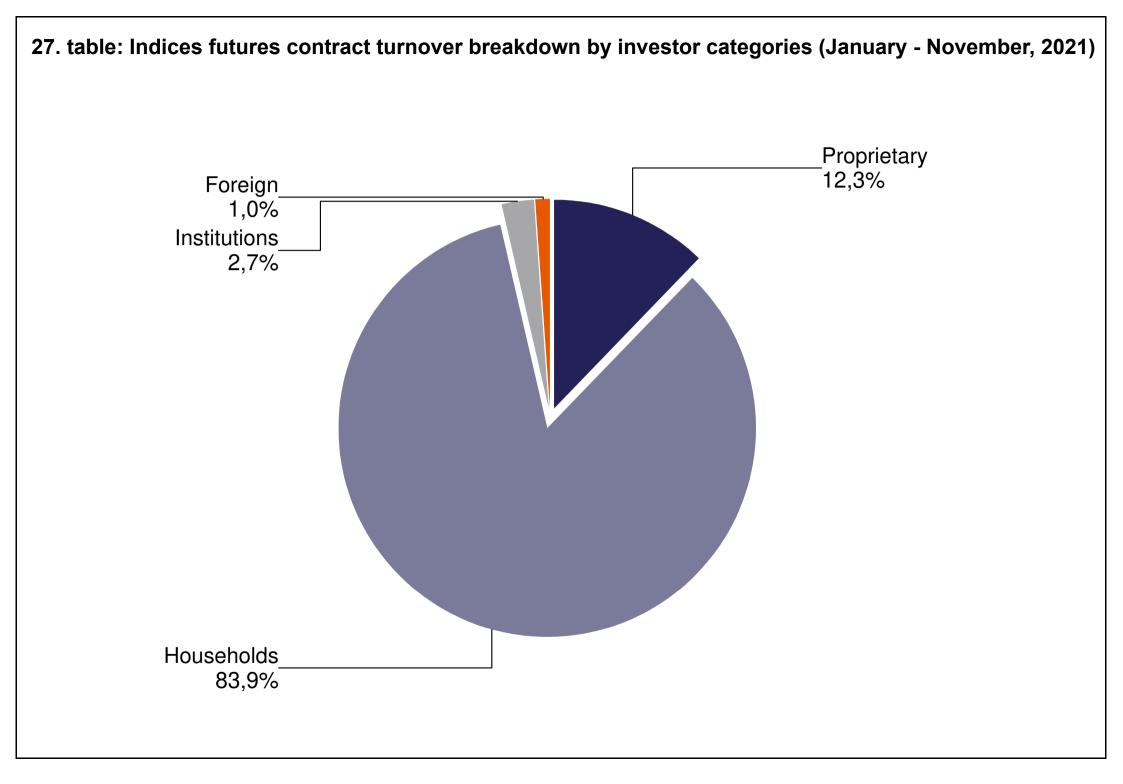












28. table: Commodities contracts turnover breakdown by investor categories (November, 2021)

Households_ 100,0%

